

Current Agriculture Research Journal

www.agriculturejournal.org

Prevalence and Impact of the Polyphagous Caterpillar of Cabbage White Butterfly (*Pieris brassicae* Linnaeus, 1758) On The Marrow Stem Kale (*Brassica oleracea* L. *Var Virdis*)

MUZAFAR RIYAZ and KUPPUSAMY SIVASANKARAN*

Division of Taxonomy & Biodiversity, Entomology Research Institute, Loyola College, Chennai – 600 034, Tamil Nadu, India.

Abstract

Kales are one of the important and chiefly consumed vegetable crops of Kashmir valley. The pest infestation on the *Brassica oleracea* L. *var virdis* (Brassicales: Brassicaceae) by the polyphagous caterpillar of Linnaeus, 1758 (Lepidoptera: Pieridae) is presented in this study. The monitoring of pest infestation was assessed in the months from July-August 2021 from four different locations in the district Shopian, Kashmir, India. The present study thoroughly monitored the life stages of the polyphagous caterpillar of *Pieris brassicae* and its impact on the host plant. Among the larval stages of the pest, most damage was observed on the leaves by 2nd and 3*rd* instar larvae followed by the 4th and 5th instars respectively in non-insecticide treatment; with a higher rate of leaf damage (3.15 %) and larval incidence (0.04 %) was observed in insecticide control.



Article History

Received: 09 October 2021 Accepted: 07 January 2022

Keywords

Caterpillar; Larval Incidence; Leaf Damage; Marrow Stem Kale, *Pieris Brassicae*; Pests.

Introduction

Cabbage butterfly (*Pieris brassicae* L.) belongs to family Pieridae of order Lepidoptera. It is a holo metabolous insect having four stages in their life cycle i.e. egg, larval with 5 instars, pupa also known as chrysalis and adult. The adults feed on the nectar of flowers and sometimes assume the service of pollination. However, the larvae are voracious polyphagous pests of many *Brassicae* crops such as Kales, cabbage, cauliflower and so on. The adult *Pieris brassicae* can be easily recognized by the colour pattern of their wings which are either white or creamy white in colour with black spots on the forewings. In females, large black spots also appearon the undersides. The head, thorax and abdomen are black with grey hair-like scales. The wing expanse of the male butterfly was 5 to 5.2 cm with an average of 5.1 cm and the wing expanse of female was 5 to 6 cm with an average of 5.5 cm. The caterpillar of the *Pieris brassicae* has

CONTACT Kuppusamy Sivasankaran x ganesh_swamy2005@yahoo.com O Division of Taxonomy & Biodiversity, Entomology Research Institute, Loyola College, Chennai – 600 034, Tamil Nadu, India.

© 2022 The Author(s). Published by Enviro Research Publishers.

This is an **∂** Open Access article licensed under a Creative Commons license: Attribution 4.0 International (CC-BY). Doi: http://dx.doi.org/10.12944/CARJ.10.1.01

 $[\]textcircled{\bullet}$

been considered a notorious pest in many countries including India. The larvae can damage the leaves as well as the whole crop if measures are not taken. The species are distributed throughout Europe, North Africa and Asia.^{1,2,5} The larvae of *Pieris brassicae*, if not controlled can damage a large proportion of the crop especially the vegetable crops of the family Brassicaceae. The study was designed to assess the damage done by the larvae of *Pieris brassicae*.

Brassicae oleraceae L. are mostly biennial or perennial herbs and are rarely annual. The stems are erect or decumbent, branched at or above the middle and sometimes fleshy at the base. Basal and lowermost cauline leaves are long petiolate, sometimes strongly overlapping and forming a head. However, in the case of Var. Virdis, there is an absence of a head at the top. The leaf blade is ovate, oblong, or lanceolate in outline, margin entire, or dentate sometimes pinnatifid or pinnatisect having large terminal lobe on each side of the midvein. Upper cauline leaves are sessile or subsessile in some cultivated forms. Racemes are sometimes fleshy and condensed into a head while fruiting pedicels usually straight ascending or divaricate. Sepals are oblong while petals are creamy yellow or rarely white. Anthers are oblong while fruits linear, terete, sessile or on a gynophore, divaricate or ascending; valvular segment valves with a prominent midvein; terminal segment conical. Seeds are dark brown or blackish and globose. Fl. March-June, Fr. April-July. Leaves broad loosely grouped into an open head in case of var. virdis and the mature stem becomes pinkishin colour.7

The marrow stem kale (Haak or Kashmiri Saag) is believed to be originally cultivated by the Greeks during ancient times and was introduced to the Kashmir Valley by their close cousins, the Macedonians. A number of varieties (Genotypes) of Kashmiri Haak are cultivated in the agricultural and rural areas of Kashmir valley at a very largescale which makes this particular vegetable crop very famous across the Kashmir valley. Most of the vegetable crop is consumed as fresh throughout the year and a small proportion is used to make pickle which is consumed during the winters. *Brassicae oleraceae* comprises of highly nutritious vegetable crops that are rich in vitamins, minerals, potassium, iron calcium, magnesium and high concentrations of antioxidants.^{3,4} Some varieties are grown in winter and summer respectively. These varieties are distinguished by season, thickness and length of their stems. The marrow stem kale and other varieties are the most consumed vegetables across Kashmir Valley.^{6,8}

Materials and Methods

The study was designed to assess the damage on the leaves of Marrow Stem Kale by the polyphagous caterpillars of Pieris brassicae. A total of four locations (Fig. 1) were chosen for the observation and analyzed the larval incidence and leaf damage to the vegetable crop. A total of four locations were chosen for the study. Two field plots were chosen in each of the four locations as insecticide treatment and non-insecticide treatment. The insecticide treatment plot was provided with the timely spray of insecticides and pesticides as most of the other vegetable crops grown in the area. Similarly, the non-insecticide treatment plot was cultivated away from other vegetable crops and no insecticide spray was given to it in four locations respectively. A total number of four surveys were carried out and for every week, the counts were obtained in all the locations and the plots. For every week, a count was carried out in the respective locations. The larval incidence and leaf damage counts were analyzed on both the insecticidal and control field. The crop was usually treated with the insecticides viz. Chlorpyriphos and Fenthion by the farmers. Similarly, the control plot was select on all the four locations. The photographs were taken using Redmi Note 8 pro smartphone with a 20mm macro lens attached. The percentage leaf damage and larval incidence was calculated by the following formula:

Leaf Damage=(Number of damaged leaves)/(Total number of leaves) ×100

Larval Incidence=(Number of larvae counted per plant)/(Total number of Plants)×100

A total of four field plots were taken for the observation and assessment of the leaf damage of vegetable crop and larval incidence by the pest. The four field plots comprising of the fully grown vegetable crop were10x10 ft, 10x12 ft, 12x11 ft and 11x10 ft in length and width respectively. A count of fully grown plants were taken into consideration for

the damage report of the leaves on particular plants by the pest caterpillar (Table 1). The data were analyzed using statistical analysis of Microsoft Excel 2016 and the difference between means of the two treatments were evaluated using a t-test.

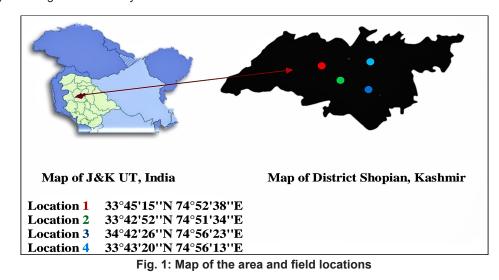


 Table 1: Sample size and total number of leaves and plants checked for pest infestation.

No. of Plots	Total Area (Length x Width)	Total No. of plants	Total no. of leaves
Plot 1	10x10 ft	14	90
Plot 2	10x12 ft	15	84
Plot 3	12x11 ft	11	68
Plot 4	11x10 ft	12	78

Results

The present study assessed the larval incidence and leaf damage of *Brassica oleracea* L. *var virdis*, on the marrow stem kale. The larvae of *Pieris brassicae* are voracious feeders as they are well equipped with biting and chewing mouthparts. The female species lays her eggs on the underside of a marrow stem leaf by bending the abdomen. A pale-yellow pack of cylindrical eggs can be seen on the underside of the leaf or sometimes on the leaf. A four moulting and five instars completes the life stages till the pupa (chrysalis). The body measurement and morphological characteristics of the larval stages are given in Table 2.

Life stage	Length (mm)	Width (mm)	Morphological Characters
Eggs	1.20 to 1.32	0.40 to 0.48	Yellow colour, cylindrical, sculptured like a maize comb.
1 st instar	5.9 to 6.1	0.7 to 1.1	Pale yellow and head black.
2 nd instar	11.8 to 12.4	2.1 to 2.4	Greenish yellow and black head with short body hairs.
3 rd instar	22.9 to 23.5	2.9 to 3.3	Greenish and black head with black hairs on raised tubercles. Five

			longitudinal yellowish lines one dorsally and two laterally on each side of the body.
4 th instar	31.9 to 32.3	4.1 to 4.2	Same as the 3rd instar but with increased
			length and width of the body.
5 th instar	39.0 to 40.1	5.1 to 5.4	Yellow and greenish in colour, cylindrical,
			robust and elongated with bright coloration
			with head black. Longitudinal lines on the
			body were similar to the fourth instar. Body
			covered with black hairs on raised tubercles.

In the case of the insecticide treatment, minimum leaf damage was observed as 0.2% (1st count) and larval incidence was observed as 0.04% (1st count) and the maximum leaf damage was observed as 0.45% (4st count) and the larval incidence was observed as 0.36% (3rd count). The pest was observed to significantly and negatively influence the crop. All the pest characteristics were observed to decrease with increasing insecticide treatment (Table 3 and 4). In case of the non-insecticide treatment, a minimum leaf damage was observed

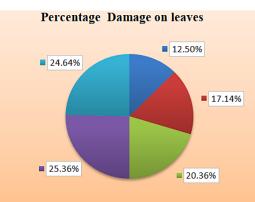
as 1.36% (1st count) and larval incidence was observed as 0.44% (1st count) and the maximum leaf damage was observed as 3.15% (4st count) and the larval incidence was observed as 1.13% (4st count) (Table 3 and 4). The counts were obtained in the respective instars of the larvae. The highest leaf damage was observed by the 4st instar (7.1%) followed by the 5st instar (6.9%), 3rd instar (5.7%), 2nd instar (4.8%) and 1st instar (3.5%) respectively (Fig. 2). The life cycle of *Pieris brassicae* is shown in Figure 3.

Treatment	1 st count	2 nd count	3 rd count	4 th count
Insecticide	0.17 ± 0.07	0.17 ± 0.09	0.27 ± 0.05	0.38 ± 0.06
Control	1.44 ± 0.06	1.96 ± 0.38	2.13 ± 0.36	2.66 ± 0.33
t-value	-26.01997	-8.92565	-10.09135	-13.43989
p-value	0.00001	0.000055	0.000027	0.00001
df	3	3	3	3
Result	significant at p< .05	significant at p< .05	significant at p< .05	significant at p< .05.

Table 3: Effect of insecticide treatment on mean leaf damage per plant (Mean±SD) (n=4)
--

Table 4: Mean	percent larval	population of	f Pieris	brassicae	per p	lant
---------------	----------------	---------------	----------	-----------	-------	------

Treatment	1 st count	2 nd count	3 rd count	4 th count
Insecticide	0.09 ± 0.04	0.09 ± 0.04	0.23 ± 0.09	0.21 ± 0.06
Control	0.53 ± 0.12	0.72 ± 0.13	0.86 ± 0.10	1.01 ± 0.09
t-value	-6.87332.	-9.15749	-9.07492	-13.51646
p-value	0.000234.	0.000048	0.00005	0.00001
df	3	3	3	3
Result	significant at p< .05	significant at p< .05	significant at p< .05	significant at p< .05



■ 1st Instar ■ 2nd Instar ■ 3rd Instar ■ 4th Instar ■ 5th Instar




Fig. 2: Percentage larval damage on leaves by the respective instars.

Fig. 3: Life Cycle of *Pieris brassicae* and the damage to Marrow Stem Kale: A. *Pieris brassicae* female laying eggs, B. Yellow colored eggs on Kale leaf, C. Ist Instar Larvae hatched out from eggs, D. 2nd instar larvae starting feeding on leaves, E. 3rd instar larvae and a consumed leaf, F. 4th instar larvae still feeding, G. 5th instar larvae ready to attain chrysalis stage, H. Chrysalis and emerged adult butterfly, I. Damage caused on vegetable crop (Photos by Muzafar Riyaz)

Discussion and Pest Control Recommendation The present study thoroughly monitored the life cycle of *Pieris brassicae* and the damage and larval incidence on the *Brassica oleracea* L. *var virdis*. The larvae of the Cabbage white butterfly can pose a serious threat on the *Brassicae* cropssince the larvae are equipped with biting and chewing mouthparts. The larval incidence of this species, if not controlled at the early stages can damage a large area or a whole crop. After monitoring and observing the pest species in the present study, the damage of the larval instars on the crop can be controlled manually. As the adult butterfly is not a pest and only the larvae can pose damage to the crop, therefore a timely observation is needed to check the presence of pale-yellow eggs or larvae, which are given in the photo plate. If there is a presence of eggs on a particular leaf, it is encouraged that the leaf should be removed and thrown outside of the field or vegetable lawn which will save the time and utilization of harmful pesticides. The larvae can also be removed by hands as well, therefore saving the crop from further infestation.

Acknowledgement

The authors wish to thank Entomology Research Institute, Loyola College, Chennai-34 for extended support and guidance and Dr. Michael Gabriel Paulraj (Senior Scientist, Guru Nanak College, Chennai) for his valuable suggestions and recommendations throughout this study.

Funding

The present study receives no funding.

Conflicts of Interest

The authors declare no conflict of interest.

References

- Ahmad H., Shankar U., Monobrullah M., Singh S., Abrol DP., Kaul V. Seasonal incidence and management of cabbage butterfly, *Pieris brassicae* (Linn.) in Jammu. Environment and Ecology. 2007;25(2):429.
- Bhowmik M., Gupta M. Biology of Cabbage Butterfly *Pieris brassicae* Linn. (Lepidoptera: Pieridae). International Journal of Current Microbiology and Applied Sciences. 2017;6(12):3639-44.
- Cao G., Sofic E., Prior RL. Antioxidant capacity of tea and common vegetables. Journal of agricultural and food chemistry. 1996 Nov 14;44(11):3426-31.
- Gull, F. Anthropology of Food: A Study on the Feeding Habits of Kashmiri Muslims. Antrocom: Online Journal of Anthropology. 2020 Jul 1;16(2).

- Jainulabdeen S., Prasad SK. Severe infestation of cabbage butterfly, *Pieris brassicae* (Linnaeus) on six species of Brassica and effect of abiotic factors on its population dynamics. Journal of Entomological Research. 2004;28(3):193-7.
- Khan SH., Ahmad N., Jabeen N., Chattoo MA., Hussain K. Biodiversity of kale (*Brassica oleracea var. acephala* L.) in Kashmir Valley. Asian Journal of Horticulture. 2010;5(1):208-10.
- Khan SH., Ahmed N., Jabeen N., Mushtak F., Hssain K. Genetic divergence in kale (*Brassica oleracea* var. acephala L.). Asian Journal of Horticulture. 2009;4(1):134-7.
- Sharma A., Rana C. Collard. In: Vegetable Crops Science 2017 Oct 2 (pp. 335-344). CRC Press.