ISSN: 2347-4688, Vol. 11, No.(3) 2023, pg. 717-726



Current Agriculture Research Journal

www.agriculturejournal.org

Effect of Aboveground Aqueous Extracts of *Anthemis cotula* on the Growth and Development of Certain Important Crops

MUSHTAQ AHMAD DAR¹, DISKET ZOMBA¹, RISHIKESH SINGH^{1,2}, SHALINDER KAUR¹ and DAIZY R. BATISH^{1*}

¹Department of Botany, Panjab University, Chandigarh, India. ²Amity School of Earth and Environmental Sciences, Amity University Punjab, Mohali, India.

Abstract

Anthemis cotula (Asteraceae) is a dominant invader in the agroecosystems in Kashmir Himalaya, India. However, the extent of its allelopathic effects on different crops is particularly unknown. The present study evaluated the allelopathic potential of aboveground extract (0.5 to 4% concentration) of A. cotula on the growth performance of four important crops (viz. Avena fatua, Oryza sativa, Triticum aestivum and Vigna radiata) in a laboratory bioassay. In addition, pH, electrical conductivity (EC) and total phenolic content (TPC) of the extracts were also measured. In this study, the extracts (0.5% to 4% concentration) of aboveground part of A. cotula significantly (P<0.05) affected the growth characteristics of the test plants in a dose-dependent manner. Radicle length, coleoptile/plumule length, dry weight, and chlorophyll content of the test plants were found to be reduced by 30-77% with the increasing extract concentration. Moreover, the responses observed were species-specific, where O. sativa was found to be most sensitive whereas *T. aestivum* reflected relatively less reduction in different growth parameters in response to the aboveground extracts. Besides pH, EC and TPC contents also showed significant (P<0.05) variation with the increasing concentration of the extract. Correlation analysis revealed a positive relationship between pH and the plant growth responses whereas negative relationships were observed between EC and TPC with growth parameters, particularly dry weight and chlorophyll content of different plant species. Based on the observations of the study, it can be inferred that A. cotula has substantial phytotoxic effects on the agricultural crops, especially O. sativa and A. fatua, by the leachation of potent allelochemicals.



Article History

Received: 31 August 2023 Accepted: 15 December 2023

Keywords

Allelopathy; Chlorophyll Content; Inhibition; Kashmir Himalaya; Leachation; Water Soluble Phenolics.

CONTACT Daizy R. Batish adizybatish@yahoo.com Department of Botany, Panjab University, Chandigarh, India.

 \odot \odot

© 2023 The Author(s). Published by Enviro Research Publishers.

This is an **∂** Open Access article licensed under a Creative Commons license: Attribution 4.0 International (CC-BY). Doi: https://dx.doi.org/10.12944/CARJ.11.3.03

Introduction

Allelopathy involves secondary metabolites, known as allelochemicals that are released into the nearby environment and have direct or indirect effects on the growth of other plant species.1 Allelochemicals are water-soluble phenolic compounds, sesquiterpene lactones, etc.^{2,3} that are released through multiple natural pathways such as leaching, root exudation, volatilization, and residue decomposition.⁴ Prior to release, allelochemicals are produced and stored in different plant tissues viz., rhizomes, roots, flowers, stems, leaves, etc.5 Live and dead tissues of plants, such as their leaves, roots, stems, flowers, and litter decompose and produce allelochemicals that have allelopathic effects,⁶ and suppress the growth of neighbouring plants.^{7,8} The inhibitory effect of released allelochemicals can be observed at different growth stages (e.g., seed germination and seedling stage) of co-occurring plant species.9,10 The allelopathic ability of a plant is determined by biomass, plant density, allelochemical solubility, and adsorption in the soil.^{11,12} The released allelochemicals can also alter soil properties, mainly physicochemical properties, and diversity of soil microbial communities.13 Buildup of these allelochemicals in the soil has a negative impact on the growth of accompanying plants and agricultural crops grown in the next-seasons¹⁴

The present study evaluated the allelopathic potential of Anthemis cotula L., an annual, invasive weed of family Asteraceae. Though a native of Eurasia, the weed also occurs in different parts of the world. In India, it is reported to be a serious invader of agroecosystems especially in Kashmir Himalaya.15 The plant was first reported in Kashmir Himalaya by Stewart,¹⁶ and is now common in forests, rangelands and agricultural lands throughout Kashmir region of India.¹⁷ The plant generally inhabits low drained areas, disturbed fields, margins of agricultural fields and road side trenches. A. cotula is an aggressive invader in croplands and pastures where it contaminates and degrades forage guality, and is both ecologically as well as economically harmful.18 The species alters the soil physicochemical properties for its invasion success.¹⁹ Earlier studies reported inhibitory effects of aqueous leaf extract of A. cotula on the germination and seedling growth of Galinsoga parviflora, Conyza canadensis, Vigna radiata, Brassica campestris and Pisum sativum.^{20,21,22} However, little is known regarding the impact of *A. cotula* aboveground residues on the important crop plants grown in the agricultural fields of Kashmir Himalaya. In general, the aboveground parts of the plant are removed and/or piled up nearby to the agricultural lands during cultivation, and remain there for a longer period of time. During this period, the allelochemicals from these parts may leach out, accumulate in soil and interfere with the growth of the crops. We hypothesized that the allelopathic effects of the *A. cotula* aboveground extract will vary with the plant species and their functional groups.

Hence, this study was aimed to evaluate the allelopathic effects of *A. cotula* aboveground plant extract on the seedling growth responses of four important crop species, viz., *Avena fatua, Oryza sativa, Triticum aestivum* and *Vigna radiata* grown in the Kashmir region. The objectives of the study were to: (1) explore the growth responses of different crop species under varying doses of the aboveground extract of *A. cotula*, and (2) observe the variation in pH, electrical conductivity and total phenolic content of the extracts with the increasing concentration. The findings of the study will provide an insight into the allelopathic effects and interaction between different crop growth attributes and extract properties.

Materials and Methods Collection of Plant Material

The plant material (harvested aboveground parts, referred to as aboveground residues) was taken from the invaded agricultural fields on the outskirts of district Bandipora, Jammu and Kashmir, India (30°53'47.82" N and 75°48'26.08" E; 1578 m above mean sea level). To remove soil and other adherent contaminants, the harvested plants were rinsed under running tap water. Following that, the aboveground parts were separated, shade-dried, and turned into powder. To get fine powder, the ground powder was sieved through a 2 mm sieve and stored in ziplock bags until further usage. A. fatua, O. sativa, T. aestivum, and V. radiata seeds were obtained from a local seller in Chandigarh, India. Before the bioassay studies, the seed surfaces were disinfected for 1 minute with 0.1% sodium hypochlorite, followed by at least four washes with distilled water. The bioassay experiments were carried out in the Department of Botany, Panjab University, Chandigarh, India.

The extract of A. cotula aboveground residues was made by soaking 6 g of the powder in 150 mL of deionized water for 24 hours at room temperature. After that, the aqueous solution was filtered through a Whatman #1 filter paper to get a stock solution (4%; w/v). The stock solution (i.e., 4%) was serially diluted to obtain other treatment concentrations, viz., 0.5%, 1% and 2%. To include the possible effect of extract treatments on seed growth, the seeds of all the study plant species were immersed in different concentrations of extract (i.e., 4%, 2%, 1%, 0.5%) and deionized water (as control) for 24 hours and afterwards the seeds were planted in Petri plates (10 seeds per Petri). Petri plates ($\acute{0}$ = 15 cm) were prepared by lining them with a thin film of cotton and filter disk (Whatman #1) and pouring of 8 mL of the respective extract (for treatment) and distilled water (as control). All the treatments (including control) were applied in three Petri plates for each crop species, i.e., 60 plates (4 crop species x 5 treatment x 3 replicates). The Petri plates were then subjected to 25±2 °C temperature, 16/8-h light/ dark photoperiod, and 73±2% relative humidity in a growth chamber. The plates were kept for 7 days in a completely randomized design (CRD), before terminating the experiment.

Parameters Studied Estimation of Growth Characteristics

Radicle length (cm) and coleoptile / plumule length (cm) of each crop species growing under different treatment combinations were measured with a centimetre scale. Radicle by plumule length ratio was measured to observe the relative impact of different concentration of extract on various crop species growth performance. Radicle and plumule were oven dried for 72 hours at 75 °C, and the dry weight (TDW; g) of the entire plant material was determined.

Estimation of Chlorophyll Content

Estimation of total chlorophyll content was done using the methods described by Hiscox and Israelstam,²³ using dimethyl sulphoxide (DMSO) as solvent.

Estimation of pH, Electrical Conductivity (EC) and total Phenolic Content (TPC)

The pH and EC of extracts were estimated using a digital pH meter and conductivity meter (EcoScan; Eutech Instruments, Singapore), respectively. Total water-soluble phenolic content was estimated using Swain and Hillis' method²⁴, and reported as ferulic acid equivalents in μ g mL⁻¹.

Statistical Analyses

To examine the impact of extract concentration on different crop growth responses, the data was subjected to ANOVA, followed by Duncan's multiple range test (DMRT). Tukey's HSD was also used to analyse the species-level variation and considered as significant at P≤0.05. The plant growth responses to different extract concentrations were studied using regression analysis. Pearson's correlation analysis was used to investigate the interrelationships between various plant growth and extract parameters in order to observe overall and species-specific changes. SPSS (ver. 16.0), MS Excel (ver. 10) and Sigma Plot (ver. 11) statistical software packages were used for various statistical analyses and graphical representation.

 Table 1: Analysis of variance (ANOVA) table showing the variations in plant growth parameters across the species, treatment and their interaction.

Factors	df	Plant growth parameters					
		Radicle length	Plumule length	Radicle/Plumule ratio	Dry weight	Total chlorophyll	
Species Treatment Species x Treatment	3, 40 4, 40 12, 40	429.44* 75.20* 1.81 ^{NS}	654.37* 84.32* 9.26*	221.86* 8.37* 2.33*	158.29* 193.86* 6.79*	308.49* 84.45* 4.80*	

*represents significant variation at P≤0.05 level whereas NS represent non-significant variation

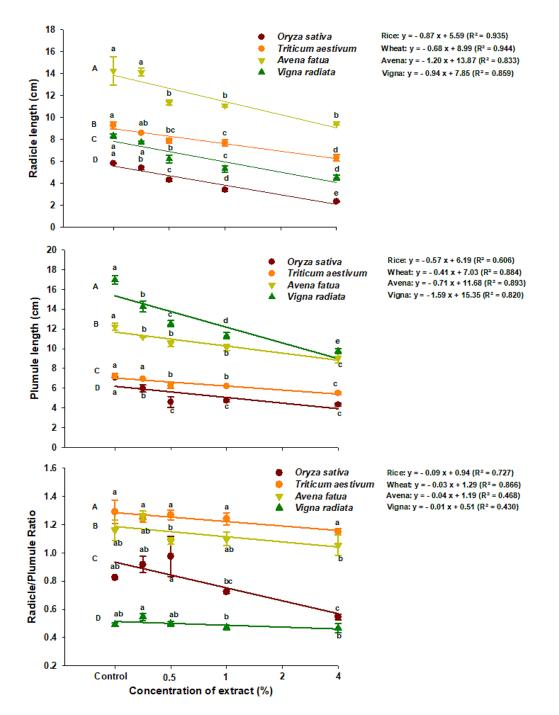


Fig. 1: Effect of Anthemis cotula extract (Control [0%], 0.5%, 1%, 2%, 4%) concentrations on crop growth parameters of Avena fatua, Oryza sativa, Triticum aestivum, and Vigna radiata after 7 days (DAS) in the laboratory conditions. Data are shown as regression lines, with vertical bars showing mean±SE and R² denoting the regression coefficient. Using Tukey's HSD, different capital letters show significant variation (P≤0.05) at the species level, whereas small letters above the dots represent significant variation (P≤0.05) in averages at different extract concentrations using DMRT.

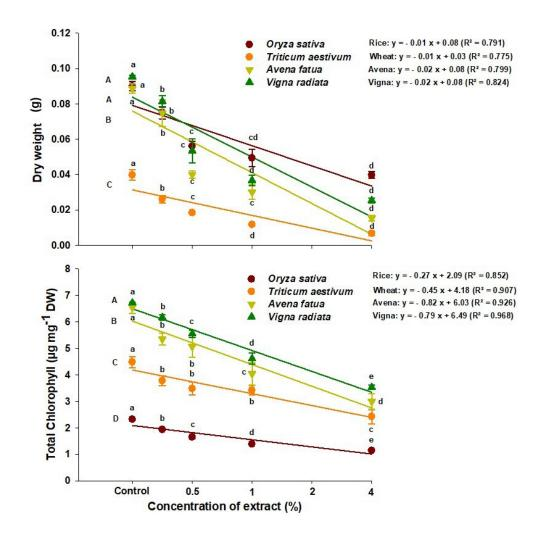


Fig. 2: The effect of different concentrations (Control [0%], 0.5%, 1%, 2%, 4%) of Anthemis cotula aboveground extracts on the dry weight accumulation and total chlorophyll content of four test crop species after 7 days (DAS) in the laboratory conditions. Data are shown as regression lines, with vertical bars showing mean±SE and R² denoting the regression coefficient. Using Tukey's HSD, different capital letters show significant variation (P≤0.05) at the species level, whereas small letters above the dots represent significant variation (P≤0.05) in averages at different extract concentrations using DMRT.

Results and Discussion

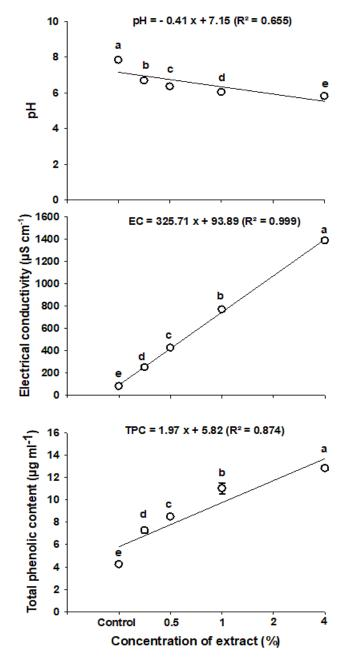
The current study investigated the allelopathic potential of an aqueous aboveground plant extract of *A. cotula* on the growth and development of four plant species, namely *A. fatua, O. sativa, T. aestivum,* and *V. radiata,* at different concentrations. Significant (P \leq 0.05) reductions in the development of test crop plants were noticed with increasing extract concentrations in the order of 0.5% < 1.0% < 2.0% < 4.0% in all analysed parameters and test plant

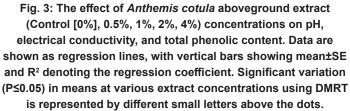
species (Table 1). DMRT and Tukey's analysis results revealed significant variation in the means of different extract concentrations and crop species, respectively (Figs. 1-2). In comparison to the control, the highest concentration (4%) led to the reduction of radicle length by ~60%, plumule length by ~39% (Fig. 1), dry weight by ~57%, and total chlorophyll content by ~51% (Fig. 2) in *O. sativa. T. aestivum* exhibited growth reductions by ~32%, ~24%, ~75%, and ~46% in radicle length, plumule length, dry weight, and total chlorophyll content, respectively, as compared to the control. A. fatua showed reductions in radicle length, plumule length, dry weight, and total chlorophyll content by ~34%, ~26%, ~77%, and ~54%, respectively, when compared to the control. Furthermore, radicle length, plumule length, dry weight, and total chlorophyll content were reduced by ~45%, ~42%, ~77%, and ~47%, respectively, in V. radiata compared to the control (Figs. 1-2). Interestingly, the increasing concentration of extract resulted in an initial increase of up to 1% followed by a significant decrease in the radicle to plumule ratio of rice crop, whereas the variation was nonsignificant for wheat crop (Fig. 1). The detrimental impact was more obvious on radicle growth than plumule growth in the order of O. sativa > V. radiata > A. fatua > T. aestivum, whereas plumule length and dry weight were more affected in V. radiata with the increasing concentration of extract. Overall, O. sativa crop was found most sensitive to the aboveground extract of A. cotula, followed by V. radiata, A. fatua and T. aestivum.

Several studies have tested the allelopathic potential of different parts (particularly roots) of the A. cotula and reported its allelopathic potential for the adjacent herbaceous vegetation. Shahnawaz et al.25 used the root extract of A. cotula for checking its allelopathic potential in-vitro, and reported significant inhibition on the growth of the tested crops Zea mays, Brassica caulorapa and Raphanus raphanistrum. Rashid and Reshi¹⁷ reported significant inhibition potential of A. cotula plant extract on the growth of the co-occurring weeds viz., Conyza canadensis and Galinsoga parviflora. Our findings further revealed that the impact of allelopathy is dose-dependent and species-specific. Similar observations have been reported for Ageratina adenophora by Yang et al.26 and Calyptocarpus vialis by Lal et al.27 The effect of aqueous extracts of Chromolaena odorata on Salvadora persica was also found concentration dependent, with the highest dose having the greatest inhibitory effect.28 The root (radicle) and shoot (plumule) lengths, dry weight, and chlorophyll content were reported to decrease as the leachate dose was increased.²⁹ Parthenium hysterophorus reduced the growth of R. raphanistrum and B. rapa in a dose-dependent manner.¹³ Leachates made from the leaves, roots, and flowers of Artemisia annua and Taraxicum officinalis are reported to reduce the germination of maize and wheat crops in the following order: leaf > root > flowers.³⁰ Similarly, *Chenopodium murale* has been shown to dramatically lower *Cicer arietinum* and *Pisum sativum* growth and total chlorophyll content.³¹

Different parameters such as pH ($F_{4.14}$ = 6877, P≤0.001), EC (F_{4.14} = 720800, P≤0.001) and TPC $(F_{4.14} = 152.6, P \le 0.001)$ of the above ground extracts varied significantly with the varying concentration levels (Fig. 3). The pH of the extracts was found to be decreasing with their increasing concentration i.e., 6.68±0.01 (at 0.5%) and 5.81±0.01 (at 4%). The EC of the leachates varied between 251.33±0.33 µS cm⁻¹ (at 0.5%) and 1384.7±1.20 µS cm⁻¹ (at 4%). The TPC of the leachate also increased with increasing concentration of the extract as 7.27±0.21 μ g g⁻¹ (at 0.5%) and 12.82±0.19 μ g g⁻¹ (at 4%). Lower pH values and higher EC and TPC values at the highest concentrations of the extract, for example, demonstrated that an increase in ions, particularly aromatic compounds or phenolics with acidic groups, may lead to the reduction in pH of the leachates.³² Moreover, the presence of phenolic compounds is indicated by concentration-dependent changes in pH, EC, and TPC.33 Correlation analysis results revealed that pH had an overall positive effect whereas EC and TPC had negative effect on the different plant growth parameters, however, the extent of the effect varied with the plant species (Table 2).

We observed an initial increase in the radicle to plumule ratio with the increasing concentration of the leachate which further decrease in all the test crops, however, rice crop showed more sensitivity towards the decline. The findings of the study revealed that roots showed initial resilience to the extract concentration. However, after some extent (dose-dependent), a considerable reduction and overall mortality of the plants was observed due to the inhibitory allelophathic effects. Overall, the findings of the study suggest that with the increasing concentration of the leachates in the surrounding areas of A. cotula, considerable inhibitory effects can be seen on the major food crops such as rice and wheat. Since rice is a major crop grown in the rainy season, its sensitivity towards the allelopathic effects of A. cotula aboveground leachates is a major cause of concern and needs further attention of the scientific communities.





Parameters	рН	EC	TPC	RL	SL	R_S	DW				
Overall											
EC	-0.82**										
TPC	-0.98**	0.94**									
RL	0.39	-0.41	-0.42								
SL	0.36	-0.34	-0.37	0.48*							
R_S	0.12	-0.20	-0.17	0.59**	-0.37						
DW	0.72**	-0.69**	-0.75**	0.17	0.48*	-0.31					
TChl	0.47*	-0.49*	-0.50*	0.68**	0.91**	-0.06	0.39				
Oryza sativa											
RL	0.89*	-0.98**	-0.98**								
SL	0.96**	-0.79	-0.91*	0.89*							
R_S	0.44	-0.84	-0.68	0.76	0.37						
DW	0.97**	-0.89*	-0.98**	0.97**	0.98**	0.57					
TChl	0.97**	-0.93*	-0.99**	0.98**	0.94*	0.63	0.99**				
Triticum aestivum											
RL	0.89*	-0.98**	-0.96**								
SL	0.89*	-0.94*	-0.95*	0.99**							
R_S	0.74	-0.92*	-0.84	0.89*	0.81						
DW	0.99**	-0.89*	-0.99**	0.94*	0.94*	0.78					
TChl	0.91*	-0.96*	-0.96*	0.99**	0.97**	0.91*	0.93*				
Avena fatua											
RL	0.86	-0.91*	-0.92*								
SL	0.96*	-0.96*	-0.99**	0.94*							
R_S	0.52	-0.69	-0.63	0.88	0.67						
DW	0.92*	-0.90*	-0.97**	0.99**	0.97**	0.79					
TChI	0.93*	-0.97**	-0.99**	0.91*	0.99**	0.61	0.94*				
Vigna radiata											
RL	0.91*	-0.93*	-0.98**								
SL	0.98**	-0.91*	-0.99**	0.98**							
R_S	0.36	-0.67	-0.56	0.70	0.52						
DW	0.93*	-0.91*	-0.98**	0.99**	0.98**	0.67					
TChl	0.89*	-0.99**	-0.98**	0.98**	0.96*	0.67	0.97**				

Table 2: Pearson's correlation analysis results for different extract and plant growth parameters for the overall dataset (N = 20), and for different crop plants (N = 5 for each).

* and ** represent significance level at P<0.05 and P<0.01 levels, respectively. EC = electrical conductivity; TPC = water soluble phenolics; RL = radicle length; SL = plumule length; R_S = radicle to plumule ratio; DW = dry weight; TChI = total chlorophyll.

Conclusions

Based on the findings of this study, it can be concluded that *A. cotula* exhibits allelopathic behaviour via leachation. Allelopathic effects observed were both dose-dependent and species-specific. The aboveground extracts of *A. cotula* was found inhibitory to the seedling's growth of all the test plants viz., *A. fatua, O. sativa, T. aestivum* and *V. radiata*. All the treatments inhibited the seedling growth parameters (viz., radicle length, plumule length and chlorophyll content) of the test plants, over the control. Rice plant was found to be most sensitive to the extract concentration whereas wheat crop showed comparatively better resilience. Further research is required to identify the allelochemical components and their amount in *A. cotula* causing the inhibitory effects on the test plants or the cooccurring plant species in the Kashmir Himalaya.

Acknowledgement

DZ and MAD are thankful to the Council of Scientific and Industrial Research (CSIR), India, for providing research fellowships.

Funding

"DZ and MAD are thankful to the Council of Scientific and Industrial Research (CSIR), India,

for providing financial support. RS is thankful to Science and Engineering Research Board (SERB), New Delhi, India for providing research funding as NPDF fellowship (PDF/2020/001607).

Conflict of Interest

The authors do not have any conflict of interest.

References

- Xiao, T., Yu, H., Song, Y.B., Jiang, Y.P., Zeng, B., Dong, M. Nutrient enhancement of allelopathic effects of exotic invasive on native plant species. *Plos One* 2019; 14(1): e0206165.
- Scavo, A., Rial, C., Varela, R.M., Molinillo, J.M.G., Mauromicale, G., Macias, F.A. Influence of genotype and harvest time on the *Cynara cardunculus* L. sesquiterpene lactone profile. *J Agric Food Chem* 2019; 67(23): 6487-6496.
- Wan, F., Feng, C., Luo, K., Cui, W., Xia, Z., Cheng, A. Effect of steam explosion on phenolics and antioxidant activity in plants: A review. *Trends Food Sci Technol* 2022; 124: 13-24.
- 4. Cheng, F., Cheng, Z. Research progress on the use of plant allelopathy in agriculture and the physiological and ecological mechanisms of allelopathy. *Front Plant Sci* 2015; 6: 1020.
- Weston, L.A., Duke, S.O. Weed and crop allelopathy. Crit Rev Plant Sci 2003; 22(3-4): 367-389.
- Głąb, L., Sowiński, J., Bough, R. Dayan, F.E. Allelopathic potential of sorghum (*Sorghum bicolor* (L.) Moench) in weed control: a comprehensive review. *Adv Agron* 2017; 145: 43-95.
- Dhima, K.V., Vasilakoglou, I.B., Eleftherohorinos, I.G. Lithourgidis, A.S. Allelopathic potential of winter cereals and their cover crop mulch effect on grass weed suppression and corn development. *Crop Sci* 2006; 46(1): 345-352.
- Zhang, C. and Fu, S. Allelopathic effects of leaf litter and live roots exudates of Eucalyptus species on crops. *Allelopathy J* 2010; 26(1): 91-100.

- Wang, Y.J., Chen, D., Yan, R., Yu, F.H., van Kleunen, M. Invasive alien clonal plants are competitively superior over co-occurring native clonal plants. *Pers Plant Ecol Evol Syst* 2019; 40: 125484.
- Mehal, K. K., Kaur, A., Singh, H. P., Batish, D. R. Investigating the phytotoxic potential of *Verbesina encelioides*: Effect on growth and performance of co-occurring weed species. *Protoplasma* 2023; 260(1): 77-87.
- Mallik, M.A.B. Selective isolation and screening of soil microorganisms for metabolites with herbicidal potential. *J Crop Prod* 2001; 4(2): 219-236.
- Qureshi, I.A., Abbas, A., Salam, I.U. and Bashir, F. Pearl millet (*Pennisutem glaucum* L.) yields as affected by allelopathic and selftoxic effects under monocropping conditions. *Pak J Bot* 2021; 53(6): 2207-2211.
- Batish, D.R., Singh, H.P., Pandher, J.K., Kohli, R.K. Allelopathic interference of *Parthenium hysterophorus* residues in soil. *Allelopathy J* 2005; 15(2): 267-274.
- Laizer, H.C., Chacha, M.N., Ndakidemi, P.A. Allelopathic effects of *Sphaeranthus* suaveolens on seed germination and seedling growth of *Phaseolus vulgaris* and *Oryza* sativa. Adv Agric 2021; 2021: 1-9.
- Khuroo, A.A., Reshi, Z., Rashid, I., Dar, G.H., Khan, Z.S. Operational characterization of alien invasive flora and its management implications. *Biodivers Conserv* 2008; 17(13): 3181-3194.
- Stewart, R.R. (1972). An Annotated Catalogue of the Vascular Plants of West Pakistan and Kashmir. Karachi, Pakistan: Fakhri Print Press, pp. 1028.
- 17. Shah, M.A., Reshi, Z. Invasion by alien

Anthemis cotula L. in a biodiversity hotspot: Release from native foes or relief from alien friends? Curr Sci 2007; 92(1): 21-22.

- Adhikari S., Burke, I.C., Eigenbrode, S.D. Mayweed chamomile (*Anthemis cotula* L.) biology and management—a review of an emerging global invader. *Weed Res* 2020; 60(5):313-322.
- Dar, M.A., Ahmad, M., Singh, R., Kohli, R.K., Singh, H.P., Batish, D.R. Invasive plants alter soil properties and nutrient dynamics: A case study of *Anthemis cotula* invasion in Kashmir Himalaya. *Catena* 2023; 226: 107069.
- Allaie, R.R., Reshi, Z., Rashid, I., Wafai, B.A. Effect of aqueous leaf leachate of *Anthemis cotula*–an alien invasive species on germination behaviour of some field crops. J Agron Crop Sci 2006; 192(3): 186-191.
- Ogg, A.G., Stephens, R.H., Gealy, D.R. Growth analysis of mayweed chamomile (*Anthemis cotula*) interference in peas (*Pisum sativum*). Weed Sci 1993; 41(3): 394-402.
- Rashid, I., Reshi, Z.A. Allelopathic interaction of an alien invasive species Anthemis cotula on its neighbours Conyza canadensis and Galinsoga parviflora. Allelopathy J 2012; 29(1): 77-92.
- Hiscox, J.D. Israelstam, G.F. Different methods of chlorophyll extraction. *Can J Bot* 1979; 57: 1332-1332.
- Swam, T. Hillies, W.E. The Phenolic constituents of *Pruniss domestica*. The quantitative analysis of phenolic compounds. *J Sci Food Agric* 1959; 10(1): 63-68.
- Shahnawaz, M., Malik, S.B., Dar, R.A., Hussain, M., Tak, A.Q., Chauhan, D. Manisha, K. Allelopathic effect of aqueous root extract of *Anthemis cotula* L. on some important crops of Chenab Valley, Jammu and Kashmir, India. *Trends Biosci* 2017; 10: 9096-9103.
- 26. Yang, G., Guo, J., Zhu, X., Shao, H., Gao, T. Soil chemicals from croftonweed (*Ageratina*

adenophora) are phytotoxic. *Weed Sci* 2016; 64(2): 223-230.

- Lal, R., Kaur, A., Kaur, S., Batish, D.R., Singh, H.P., Sharma, M. Kohli, R.K. Nature of phytotoxic interference of alien weed '*Calyptocarpus vialis*' against some crop plants. *Environ Monit Assess* 2021; 193(6): 334.
- Laxman, D.U., Desai, N.M., Krishna, G.D. Allelopathic potentials of *Chromolaena* odorata L. on growth and biochemical characteristics of *Salvadora persica*. Asian J Biol Sci 2019; 12(2): 122-129.
- Siddiqui, Z.S., Arif-Uz-Zaman. Effects of capsicum leachates on germination, seedling growth and chlorophyll accumulation in *Vigna* radiata (L.) Wilczek seedlings. *Pak J Bot* 2005; 37 (4): 941-947.
- Siyar, S., Muhammad, Z., Hussain, F., Hussain, Z., Islam, S., Majeed, A. Allelopathic effects of two Asteraceae weeds (*Artemisia annua* and *Taraxicum officinalis*) on germination of maize and wheat. *PSM Biol Res* 2018; 3(2): 44-47.
- Batish, D.R., Lavanya, K., Singh, H.P. Kohli, R.K. Phenolic allelochemicals released by *Chenopodium murale* affect the growth, nodulation and macromolecule content in chickpea and pea. Plant Growth Reg 2007; 51: 119-128.
- Mousavi, S.S., Karami, A., Haghighi, T.M., Alizadeh, S. Maggi, F. Phytotoxic potential and phenolic profile of extracts from *Scrophularia striata. Plants* 2021; 10(1): 135.
- Gulzar, A., Siddiqui, M.B. and Bi, S. Phenolic acid allelochemicals induced morphological, ultrastructural, and cytological modification on *Cassia sophera* L. and *Allium cepa L. Protoplasma* 2016; 253: 1211-1221